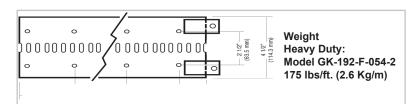


FLEX KAT® TRACK AND MOUNTING DEVICES

Gullco Heavy Duty Flexible Track is specifically designed for use with Gullco Flexible KAT® all position travel carriages. Flexible Track is made from specialty tempered spring steel and can be easily mounted to conform with curved surfaces. This Flexible Track can be used in applications involving curved surfaces 60" (1524 mm) diameter and greater. The track is securely mounted on ferrous materials using round or square magnet assemblies and vacuum mount assemblies for non-ferrous materials.







Flexible-Track Stiffener Extruded aluminum for attachment to Gullco Flexible Track sections for "rigid track" applications. Supplied in 8 ft. sections



KAT, KBM, MOGGY, KATBAK & SAM are registered trademarks of Gullco Enterprises Limited Distributed by:

SPECIFICATIONS ARE SUBJECT TO CHANGE WITHOUT NOTICE. ALL DIMENSIONS ARE NOMINAL GULLCO.

CANADA - GULLCO INTERNATIONAL LIMITED

Phone: 1-905-953-4140 Fax: 1-905-953-4138 e-mail: sales@gullco.com

U.S.A - GULLCO INTERNATIONAL INC.

EUROPE - GULLCO INTERNATIONAL (U.K.) LIMITED

AUSTRALIA - GULLCO INTERNATIONAL PTY LIMITED

Phone: 61 (0)7 3348 5515 Fax: 61 (0)7 3348 5510 e-mail: ausales@gullco.cor

CHINA - GULLCO INTERNATIONAL SHANGHAI LIMITED
Phone: +8621-50460341 Fax: +8621-50463554 e-mail: o.zhang@gullco.co

SINGAPORE - GULLCO INTERNATIONAL LIMITED
Phone: +65-9385-4468 e-mail: benny.lim@qullco.coi

LATIN AMERICA - GULLCO INTERNATIONAL LIMITED
Phone: 55-11-99485-1336 e-mail: rogerio macedo@gullco.com

GERMANY - ms gmbh Melchior Schweißtechnik

ne: +49(0)173 5437722 Fax: +49(0)208 999 38-38 e-mail: christian.mertens@ms-gmbh.com

WELDING AND CUTTING AUTOMATION



WELDING AND CUTTING CARRIAGE - KAT® FOR FLEXIBLE TRACK





The Gullco Flexible KAT® is used throughout the world to automate a wide variety of welding and cutting operations.

It is a durable, reliable precision travel carriage designed for use on flexible track which enables it to operate on straight or curved surfaces along any position.

Gullco manufactures several systems and accessories designed for use with the Flex KAT® making it one of the most versatile pieces of welding/cutting automation equipment available.



GULLCC

GULLCO.COM






MULTI-PASS WELDS

CLADDING OVERLAY

ALL POSITION

Reliable automation that improves quality and reduces costs in welding and cutting operations

ALL POSITION - PRECISE CONTROL - VARIABLE





GULLCO

AUTOMATED WELDING SYSTEM

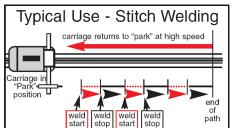
The Gullco Flex KAT® Carriage is used throughout the world to automate and improve the quality and efficiency of single or multiple "head" welding and cutting operations. Welding guns or cutting torches are mounted on the KAT® carriage as it moves along Gullco Flex Track at precisely controlled speeds along the desired path in forward or reverse direction. Gullco's Flex KAT® carriage enables welding guns or cutting torches to operate with precise motion from start to finish regardless of the number of passes or the work pieces involved. This improves the quality, efficiency and repeatability of the process. Poor or awkward accessibility, operator fatigue, or inconsistent workmanship are eliminated.

This unit is designed for operation on curved surfaces as the flexible track can be positioned to follow the contour of the work piece. The self-aligning wheel system of the carriage grips the top and bottom of the track, enabling it to travel along any plane. The adjustable wheel assembly keeps the carriage snug to the track, while allowing it to be easily mounted and removed from the track at any point. The positive drive of the KAT® is obtained from a uniquely designed sprocket that engages with slots in the track, driven by a low voltage permanent magnet motor and gear-head power unit assembly.



AUTO-WELD CARRIAGE SYSTEM

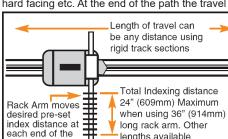
The KAT® Auto-Weld Carriage option enables a wide variety of automated welding and cutting overlay cycles that can be repeatedly performed. The GSP control in this unit controls travel direction and speed and length of travel path and synchronizes them with precise weld start and weld stop settings. This travel carriage is pre-drilled for mounting



accessories (sold separately). It is ideal for stitch welding and seam welding applications where repeatability is desired. The reliability and precision of this automated welding and cutting system reduces cost, adds efficiency and improves

CLADDING / OVERLAY SYSTEM

The Indexing option Flex KAT® uses a GSP control that combines control of the carriage movement and start/ stop parameters with precise indexing of the torch at the end of the path. This fully automates and increases the efficiency of overlay welding operations, flame spray work, hard facing etc. At the end of the path the travel carriage



each end of the

travel path

automatically stops and reverses direction while at the same time indexing the gun/torch. It can be programmed to weld or not weld during indexing. Carriage is predrilled for quick mounting of the indexing unit (sold separately).



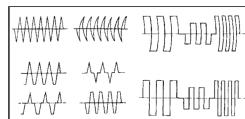
OSCILLATION WELDING SYSTEM

The oscillator is available with a linear, pendulum, tangential or step (square pattern) motion to the welding gun with adjustable motorized stroke width, infinitely variable stroke speed adjustment, three independent position dwell times, motorized centre line positioning and automatic wire feed start and travel start/stop interface.

long rack arm. Other

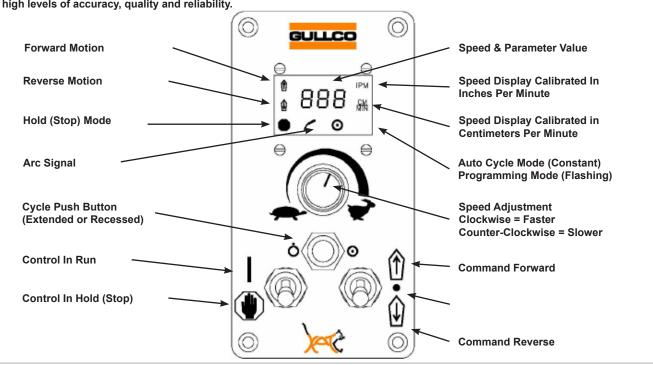
lengths available





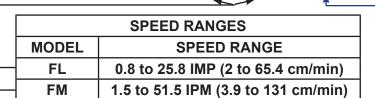
0

The Gullco Standard Platform range of controls have switching for forward / neutral / reverse,run / stop, Manual / Auto & program variable increment/decrement (where applicable) and a rotary encoder for speed control. This microprocessor based, 24 volt DC motor control can be supplied to provide a variety of "optional" functions such as indexing, weld oscillation and auto-weld. The selected "option' function and carriage travel speed/ direction are directed by a single GSP control. This ensures high levels of accuracy, quality and reliability.



Select a speed, voltage and option to configure a KAT® specifically suited to your needs

GK-200-



	VOLTAGES	
	MODEL	INPUT SUPPLY
-	Α	42 VAC
-	В	115 VAC
-	С	230 VAC

SPECIFICATIONS

Weight: 29 lbs (13 kg)

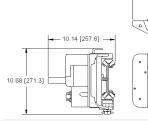
Vertical Load Capacity: 100 lbs (45 kgs) Drive Motor: 24 VDC permanent magnet

gear motor

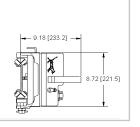
Supply Voltage: 42, 115, 230 VAC, single


phase 50/60 Hz., 200 Watts

Complies With: CSA & CE Certification









Unique Drive System and Wheel Assemblies Enable Travel in All Positions Including Overhead





Ball studded drive sprocket engages apertures in the track

Self-aligning wheel assemblies run on both top and bottom of the track... enabling operation on any plane